

TK CONN Aseptic Connection



TK CONNECTION

FLUSH MOUNTED TC CONNECTION





Syringe device on TK connection



Hygienic device features a compact design that allow the installation of typical. Clamp-connections on top, bottom or side wall of a tank. Once installed, the clamp gasket shuts off flush with the inside tank wall with a zero dead leg.

It gives better CIP/SIP (Cleaning In Place/Sterilisation In Place) performance. Fit for clamped valves, sight glasses, sampling devices, manometer,

tank bottom valves.

The equipment can be removed and the TK sealed with a standard

Design:

The TK-Connection consist in:

blind cap.

- WELDING FLANGE drainable, in accordance with PED directive available in different thickness and complete with BOLTS
- LOCKING RING split in two parts for easier mounting of the equipments and double safety.
- NUTS in quantity of 4, 6, 8 (size depending)

Requirement:

The TK-Connection meets the followings:

- ASTM A270 for pipe standard
- SMS 3008 for tube standard
- ISO 1127 serie 1 for tube standard

Feature:

- · eliminates dead leg
- no product entrapment
- · ensures quality of CIP/SIP procedure
- · no air pockets during sterilisation
- flexible, fast and easy to adjust different equipment
- · full material traceability
- PED 97/23/CE certified product
- · customized for your needs



sampling valve on TK Connection

Typ. installation

TK IN-LINE

Pressure directive:

The TK-Connection are designed according to directive PED 97/23/CE for Europe, ASME VIII Div.2 for US and F.E.M. (Finite Element Method) calculated, approved and certified by notified body.

Operating corionsons:

Design Pressure : -1 bar to 7 bar g

(-14,5 psi to 101,5 psi)

Design Temperature : -80°C to 200°C

(-112°F to 392°F)

Material:

welding flange ASTM A 479 / ASTM A 182 - 316L ASTM A 479 / ASTM A 182 - 316L locking ring

ASTM A 193 B8 - 304 bolts ASTM A 194 8 - 304 nut

Surface Finish:

Product contact surface are finished to Ra<0.5 mm or better

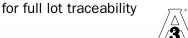
Documentation:

TK-Connection supply include the following documentations:

- PED conformity certificate
- welding guideline
- 3.1B certificate on wetted parts


Marking:

Each TK-Connection is market with Heat No.









TK IN-LINE

Fig. 6 TK IN-LINE HOUSING

Available with clamped or butt weld ends for pipe standard according to ASTM A269 /270, ISO 1127or DIN 11851. Special extended tube for orbital welding on request.

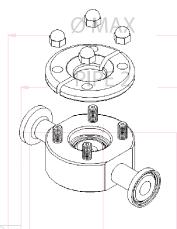




Fig. 7 TK IN-LINE ANGLE HOUSING

90° Angle in-out. Available with clamped or butt weld ends for pipe standard according to ASTM A269 /270, ISO 1127 or DIN 11851.

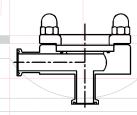




Fig. 8 TK IN-LINE THREE WAY HOUSING

Three way equal (drain reduct available). Available with clamped or butt weld ends for pipe standard according to ASTM A269 /270, ISO 112 or DIN 11851.

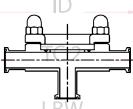
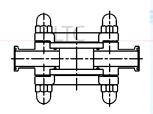




Fig. 9 TK IN-LINE DOUBLEX HOUSING

In-line version completely open on both sides.





Ordering information

To specify the part completely, start with the product description and select the additional options as shown below:

TK for Tank	connection		size	thickness		finish	material
TKC-	Α		M)17	-12	Α
TK for Line	Housing connection	size	Line ize connecti		Line size	finish	material
TKL-	Α	M	В		Н	-12	Α

Standard Connection						
	Clamp	ButtWeld				
ASME / BS	Α	В				
DIN	С	F				
ISO	Н	1				
SMS	J	K				

Thickness	Materials					
025	Α	AISI 316L-1.4404				
038	В	1.4435				
	С	C22 Hastelloy				
051	D	C276 Hastelloy				
on request	on	on request				

Size Connection	G	Н	J	М	N	0	Р	R	V	W	X
	1/2"	3/4"	1"	1"1/2	2"	2"1/2	3"	4"	6"	8"	10"
	DN15	DN20	DN25	DN40	DN50	DN65	DN80	DN100	DN150	DN200	DN250
Standard Thickness	015	015	017	017	017	017	020	020	030	035	045

Surface Finish					
12	≤ 0,5 µm				
82	≤ 0,2 µm				
52	≤ 0,5 µm + Electropolish				
on request					

TK CONN

ASEPTIC TANK CONNECTION, WITH BOLTED SPLIT RINGS

Fig. 1 TK- CONNECTION

Available in size from 34" up to 4", DN10 up to DN100 in four different thikness: std, 25 mm, 38 mm, 51 mm According to ASTM A269 /270, ISO 1127or DIN 11851. Material 1.4404 – 1.4435 – Hastelloy C22 – C276 on request. Designed for use of standard clamp gaskets. According to PED 97/23/CE directive and ASME VIII Div.2



For special applications onto tank welding. According to ASTM A269 /270, ISO 1127 or DIN 11851. Material 1.4404 – 1.4435 - Hastelloy C22 – C276 on request. Non-standard product, custom thicknesses, avoids warping.

Fig. 3 TK- CONN ANGLED HOUSING

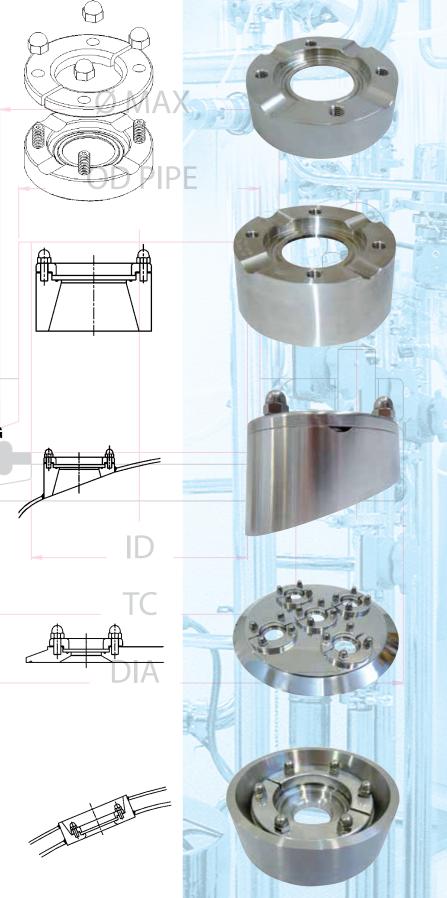
Angle profile cutted TK-Connections customized. For tank welding where orthogonal connections required Special execution High/angle as to be agree. Material 1.4404 – 1.4435 - Hastelloy C22 – C276 on request

Fig. 4 TK-CAP

Standard TK-Connections in various size machined directly in a special 8 -10 or 12" clamp tank cover cap for pharma and biotechnology applications, custom made on request Std. material 1.4404, 1.4435 on request

Fig. 5 TK- CONN JACKET HOUSING

TK-Connections with special profile dedicated for pharmaceutical reactors with cool/heat jacket or thermal insulation cladding.






ASEPTIC SAMPLING VALVES



SANITARY SAMPLING VALVES



SANITARY SAMPLING BOTTLE





SPRING CHECK VALVES



HIGH PURITY BALL VALVES



BUTTERFLY VALVES



DTS HEAT EXCHANGER



SIGH GLASS-FLOW INDICATOR



CLAMP FITTINGS



TANK CONNECTIONS



SILICONE HOSE & FITTINGS



MAGNETIC MIXER



DIAPHRAGM VALVES



WASHING DEVICES





AERRE INOX s.r.l. Via Gerola, 4 I-26010 Fiesco (Cremona)

Tel. +39 0374 370 828 Fax +39 0374 370 833

www.aerreinox.it

